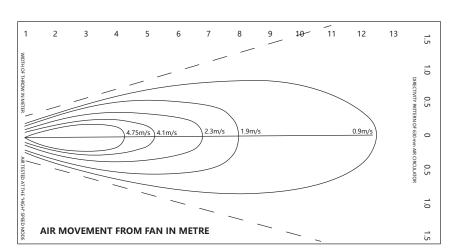
FW63JB 強力工業掛疏風扇



CE

- 單相電機, 電容輔助起動, 及配備三速開關制。
- E 級絕緣,內置恒溫器保護裝置。
- 220 240 V. 1 Ph, 50 Hz。
- 扇葉採用鋁合金壓鑄而成。扇葉均進行嚴謹的平衡工序。
- •金屬風扇網外表經靜電噴塗處理,美觀耐用。
- 風扇搖擺角度特大,並可自行調整。
- 普通網, 並配有1.5米長3芯電源線及標準掛牆配件。
- 所有銷售型號之地扇均按 IEC60335-2-80 之標準進行測試,並已領有歐盟之安全認證。
- 功率因數 (Power Factor) =0.97。

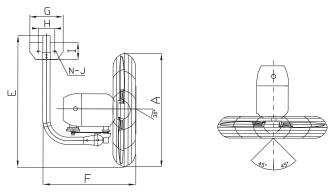




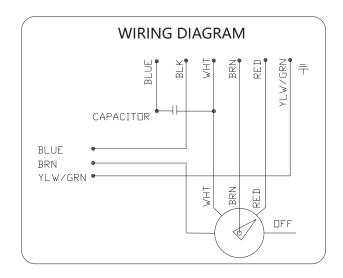
性能參數表

型號 (香港規格)	型號說明	扇葉直徑 inch/mm	額定電壓 V/Ph/Hz	檔位	功率 W	轉速 RPM	風量 m³/h	噪音 dB (A)
FW63JB	疏網掛墻扇	25" / 630	220-240/1/50	1檔	130	1200	10000	55
				2檔	150	1300	10800	59
				3檔	170	1420	11800	68

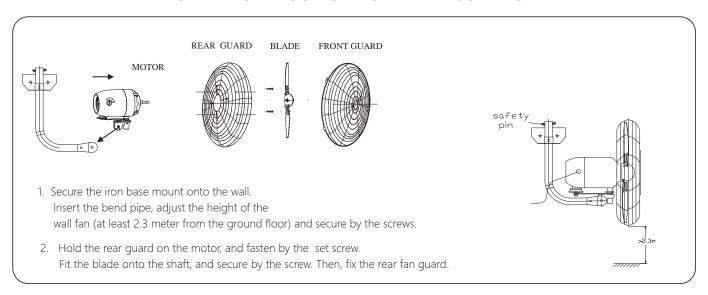
噪音值是在距離風扇2米測量



Model No	Α	Е	F	G	Н	- 1	N-J	G.W(kg)
FW63JB	689	785	530	190	113	111	2-Ф12.5	11.0



INSTALLATION PROCEDURE FOR WALL MOUNTING FAN



OPERATION INSTRUCTIONS

- Voltage varies between countries. The local power supply must be compatible with the technical data shown on the
 motor data label before the fan is connected to the power source.
- 2. The plug must be inserted to an earthed socket, which complies with the Safety Regulation of the local authority.
- 3. For safety purpose, the wall fan is to be installed so that the blades are more than 2.3 metres above the floor.
- 4. For smooth oscillation of fans, a slack of 0.4m should be left when securing power cord from motor to stand tube or wall tube.(note tag on power cord).
- 5. For safety purpose, the recommended maximum height for the Pedestal unit is 1.25 meters. (Care must be taken during adjusting the height of the standing fan).
 - > Grip the rubber handle at the top of the inner tube
 - > Using the allen key provided unfasten the screws and adjust the fan to the desirable height.
 - > Tighten the screw and put the allen key back in its pocket at the rubber handle.
- 6. The fan is fitted with a 3-speed, on & off rotary switch to adjust air velocity (1-low, 2-medium, 3-high and stop/off fan operation).
- 7. Always turn off the power at the power point and remove plug when maintenance or cleaning is carried out. Failing to do so may cause electric shock or injury as the fan may activate suddenly.
- 8. When cleaning is carried out
 - > Turn off the power at the power point and remove the plug.
 - > Remove the front guard
 - > Remove the blade from the motor by loosening the blade fixing screw.
 - > Remove the rear guard.
 - > Remove dirt with a cloth moistened with lukewarm water or a household neutral detergent and wipe dry after cleaning.
 - > When re-assembling, use the reverse order of disassembling. Ensure impeller blade is secure and tight on motor shaft.
- 9. For the best performance and safety, the fan must not be used when:
 - a. Temperature is lower than -15° C or higher than $+40^{\circ}$ C.
 - b. Humidity (at 25^oC) is exceeding 90%.
 - c. In a corrosive environment, such as factory producing corrosive chemical.
- 10. Never try to disassemble, service or modify the fan. This may cause fire, abnormal activation, electric shock or injury. For servicing, contact the store where you purchased the fan.
- 11. Do not operate the fan without the blade and the guard installed. Doing so may cause injury.
- 12. Do not damage, forcibly bend, twist, pull or put a heavy object on the supply cord. Doing so may cause electric shock or a short circuit if used whilst damaged. If the supply cord is damaged, it must be replaced with a new cord by the manufacturer, its service agent or similarly qualified persons in order to avoid a hazard.
- 13. The fan motor is fitted with a thermal protection device.
 - If a fault occurs, the fan may start and stop intermittently without warning. This may occur due to irregular power supply or excessively high ambient temperature. However if motor is faulty ,switch off immediately and return fan to the supplier or service agent.
- 14. This appliance is not intended for use by young children or infirm persons unless they have been adequately supervised by a responsible person to ensure that they can use the appliance safely.
- 15. Young children should be supervised to ensure that they do not play with the appliance.



Attestation of Conformity

N8A 16 11 72582 027 No.

WING TON FAN INDUSTRY LIMITED **Holder of Certificate:**

> 3C Kam Shing Industring 1-11 Kwai Wing Road

Kowloon HONG KONG

Product: Fans

(Stand Fan / Wall Fan)

FS50JA, FS50JB, FS50JC, FS63JA, FS63JB, FS63JC, FS65JA, Model(s):

FS65JB, FS65JC, FS75JA, FS75JB, FS75JC, FS76JA, FS76JB, FS76JC, FW50JA, FW50JB, FW50JC, FW50JD, FW50JE, FW50JF, FW50JR, FW50JS, FW63JA, FW63JB FW63JC, FW63JD, FW63JR, FW63JS, FW65JA, FW65JB, FW65JC, FW65JD, FW65JE, FW65JF, FW65JR, FW65JS, FW75JA, FW75JB, FW75JC, FW75JE, FW75JF,

FW75JR, FW76JA, FW76JB, FW76JC, FW76JR

Parameters: 220-240VAC, 50Hz, Rated Input:

(See page 2 for details)

Protection Class:

IPX0 Degree of Protection:

Tested EN 60335-2-80:2003/A2:2009 EN 60335-1:2012/A11:2014 according to:

EN 62233:2008

This Attestation of Conformity is issued on a voluntary basis according to the Low Voltage Directive 2014/35/EU relating to electrical equipment designed for use within certain voltage limits. It confirms that the listed equipment complies with the principal protection requirements of the directive and is based on the technical specifications applicable at the time of issuance. It refers only to the particular sample submitted for testing and certification. See also notes overleaf.

68110914206 Test report no.:

(Kelvin Zeng)



After preparation of the necessary technical documentation as well as the EU declaration of conformity the required CE marking can be affixed on the product. The declaration of conformity is issued under the sole responsibility of the manufacturer. Other relevant EU-directives have to be observed.

Page 1 of 2

Date, 2016-11-28



SG PSB-HS-05203

IEC SYSTEM FOR MUTUAL RECOGNITION OF TEST CERTIFICATES FOR ELECTRICAL EQUIPMENT (IECEE) CB SCHEME

CB TEST CERTIFICATE

Product

Fans

(Stand Fan / Wall Fan)

Name and address of the applicant

Sam Hing Cheung Fans And Equipment Limited

Flat B, 1/F., Kam Shing Industrial Building 1-11 Kwai Wing Road

Kwai Chung

HONG KONG

Name and address of the manufacturer

Sam Hing Cheung Fans And Equipment Limited

Flat B, 1/F., Kam Shing Industrial Building, 1-11 Kwai Wing Road,

Kwai Chung, HONG KONG

Name and address of the factory

FOSHAN SHUNDE SAM HING CHEUNG FANS AND EQUIPMENT

No.1 Building, No.1 Road Guangda Market, Leiliu Town, Shunde District, 528322 Foshan, PEOPLE'S REPUBLIC OF CHINA

Ratings and principal characteristics

Rated Input: 220-240VAC, 50Hz,

See test report for details Protection Class: I Degree of Protection: IPX0

Model/type Ref.

FS50JA, FS50JB, FS50JC, FW50JA, FW50JB, FW50JC, FW50JD, FW50JE, FW50JF, FW50JR, FW50JS, FS65JA, FS65JB, FS65JC, FW65JA, FW65JB, FW65JC, FW65JD, FW65JE, FW65JF, FW65JR, FW65JS, FS75JA, FS75JB, FS75JC, FS76JA, FS76JB, FS76JC, FW75JA, FW75JB, FW75JC, FW75JD, FW75JE, FW75JF, FW75JR, FW76JA, FW76JB, FW76JC, FW76JR, FS63JA, FS63JB, FS63JC, FW63JA, FW63JB, FW63JB, FW63JD, FW63JR, FW63JA

A sample of the product was tested and found to be in conformity with

IEC 60335-1:2010 IEC 60335-1:2010/AMD1:2013 IEC 60335-1:2010/AMD2:2016 IEC 60335-2-80:2015

as shown in the Test Report Ref. No. which forms part of this certificate

211-700455-000

This CB Test Certificate is issued by the National Certification Body

CBS 072582 0033 Rev. 00

Date,

Page 1 of 2

2019-06-26

(Shaochang Liu)

TÜV SÜD PSB Pte Ltd • 1 Science Park Drive • Singapore 118221



PSB Singapore

Zertifikat

Certificate



Zertifikat Nr. Certificate No. R 50105972

Blatt Page 0001

Ihr Zeichen Client Reference

Unser Zeichen Our Reference

Ausstellungsdatum 01.06.2007

Date of Issue (day/mo/yr)

05-SLE- 16009569 002

Genehmigungsinhaber License Holder

Xunde Electrical and Electronic

Co., Ltd.

Juwei Industry Zone Beijiao, Shunde Foshan, Guangdong P.R. China

Fertigungsstätte Manufacturing Plant

Xunde Electrical and Electronic

Co., Ltd.

Juwei Industry Zone Beijiao, Shunde Foshan, Guangdong P.R. China

Prüfzeichen Test Mark



BAUART GEPRÜFT APPROVED Geprüft nach Tested acc. to EN 60252-1:2001

Zertifiziertes Produkt (Geräteidentifikation) Certified Product

(Product Identification)

Lizenzentgelte - Einheit License Fee - Unit

Motor-Kondensator (AC Motor Capacitor)

Type Designation

: CBB61

Rated Voltage Class of Operation Rated Frequency

: Class A : 50/60Hz Rated Capacitance

: 0,47µF to 8µF

(Refer to Appendix 1 for Details)

Capacitance Tolerance Climatic Category

: 40/85/21

: ±5%

Type of Termination : Tab or lead wire Class of Safety Protection: P2

Type of Operation

: Continuous Operation

Self-healing Capacitor

: Yes

Remark : The labelling requirements acc. to EU Directive 2001/95 have to be observed for distribution within the EEA.

ANLAGE (Appendix): 1

Dem Zertifikat liegt unsere Prüf- und Zertifizierungsordnung zugrunde.

Das Produkt entspricht den o.g. Anforderungen, die Herstellung wird überwach
This certificate is based on our Testing and Certification Regulation. The produfulfills above mentioned requirements, the production is subject to surveillance.

Zertifizierungsstelle

TÜV Rheinland Product Safety GmbH, Am Grauen Stein, D-51105 Köln
Tel.: (+49/221)8 06 - 13 71 e-mail: cert-validity@de.tuv.com
Fax: (+49/221)8 06 - 39 35 http://www.tuv.com/safety

Dipl.-Ing. (FH) T. Zimmer

Zertifikat

Certificate



Zertifikat Nr. Certificate No. R 50105972

Blatt Page 0002

Ihr Zeichen Client Reference

Unser Zeichen Our Reference 05-YFC- 16009569 004 Ausstellungsdatum 22.11.2013

Date of Issue (day/mo/yr)

Genehmigungsinhaber License Holder Xunde Electrical and Electronic Co., Ltd. Juwei Industry Zone Beijiao, Shunde Foshan, Guangdong P.R. China

Fertigungsstätte Manufacturing Plant Xunde Electrical and Electronic Co., Ltd. Juwei Industry Zone Beijiao, Shunde Foshan, Guangdong P.R. China

Prüfzeichen Test Mark



Geprüft nach Tested acc. to EN 60252-1:2011

Zertifiziertes Produkt (Geräteidentifikation) Certified Product

(Product Identification)

Lizenzentgelte - Einheit License Fee - Unit

Motor Capacitor (AC Motor Capacitor)

as page 0001

Change

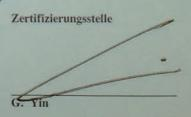
Test Requirement : see above

Remark : The labelling requirements acc. to EU Directive 2001/95 have to be observed for distribution within the EEA. The installation has to be carried out according to installation instruction accompanying the products.



Dem Zertifikat liegt unsere Prüf- und Zertifizierungsordnung zugrunde und es bestätigt die Konformität des Produktes mit den oben genannten Standards und Prüfgrundlagen. Zusätzliche Anforderungen in Ländern, in denen das Produkt in Verkehr gebracht werden soll, missen zusätzlich betrachtet werden. Die Herstellung des zertifizierten Produktes wird überwacht. This certificate is based on our Testing and Certification Regulation and states the conformity of the product with the standards and testing requirements as indicated above. Any additional requirements in countries where the product is going to be marketed have to be considered additionally. The manufacturing of the certified product is subject to surveillance.

TÜV Rheinland LGA Products GmbH - Tillystraße 2 - 90431 Nürnberg
Tel.: (+49/221)8 06 - 13 71 e-mail: cert-validity@de.tuv.com
Fax: (+49/221)8 06 - 39 35 http://www.tuv.com/safety



Zertifikat

Certificate



Zertifikat Nr. Certificate No. R 50105972

Blatt Page 0004

Ihr Zeichen Client Reference

Unser Zeichen Our Reference 05-YFC- 16009569 007 Ausstellungsdatum 13.01.2014

Date of Issue (day/mo/yr)

Genehmigungsinhaber License Holder Xunde Electrical and Electronic

Co., Ltd. Juwei Industry Zone Beijiao, Shunde Foshan, Guangdong

P.R. China

Fertigungsstätte Manufacturing Plant

Xunde Electrical and Electronic

Co., Ltd.

Juwei Industry Zone Beijiao, Shunde Foshan, Guangdong

P.R. China

Prüfzeichen Test Mark



Type Approved Safety Regular Production Surveillance

www.tuv.com ID 2000000000

Geprüft nach Tested acc. to EN 60252-1:2011

IEC 60252-1:2010

Zertifiziertes Produkt (Geräteidentifikation) Certified Product (Product Identification) Lizenzentgelte - Einheit License Fee - Unit

Motor Capacitor (AC Motor Capacitor)

as pages 0001-0002

Change

Test requirement

see above

Addition

Type Designation Rated Voltage

CBB61-A : AC 250/400V

Remark : The labelling requirements acc. to EU Directive 2001/95 have to be observed for distribution within the EEA The installation has to be carried out according to

installation instruction accompanying the products.

TÜVRheinland

6

Dem Zertifikat liegt unsere Prüf- und Zertifizierungsordnung zugrunde und es bestätigt die Konformität des Produktes mit den oben genannten Standards und Prüfgrundlagen. Zusätzliche Anforderungen des Produktes mit den oben genannten Standards und Prüfgrundlagen. Zusätzliche Anforderung in Ländern, in denen das Produkt in Verkehr gebracht werden soll, müssen zusätzlich betrachtet werden. Die Herstellung des zertifizierten Produktes wird überwacht. This certificate is based on our Testing and Certification Regulation and states the conformity of the product with the standards and testing requirements as indicated above. Any additional requirements in countries where the product is going to be marketed have to be considered additionally. The manufacturing of the certified product is subject to surveillance.

TÜV Rheinland LGA Products GmbH - Tillystraße 2 - 90431 Nürnberg

Tel.: (+49/221)8 06 - 13 71 e-mail: cert-validity@de.tuv.com Fax: (+49/221)8 06 - 39 35 http://www.tuv.com/safety

Zertifizierungsstelle & Yth

20 d 04.08 . TUV, TUEV and TUV are registered trademarks. Usikisation and application requires prior ac